General Purpose

Rated **60W** Peak SNP-Y06 Series



2.5" x 4.5" x 1.18"

General Specifications:

Input voltage	90VAC to 264VAC
Input frequency	47Hz to 63Hz
Inrush current	< 30A at 115VAC
(cold start at 25°C)	or < 60A at 230VAC
Efficiency	. 78%~87% depends on models
	at rated load and 115VAC
Hold up time	16ms typical
	at rated load and 115VAC
Earth leakage current	< 300uA
Over load protection	auto recovery

Features:

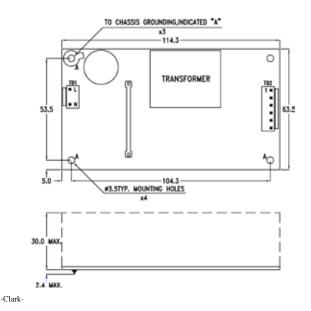
- Only 1.18 inch height
- 4.2 Watt per cubic inch
- With ITE & Medical safety
- Efficiency between 78% to 87%
- Operation from 0°C to 70°C by convection
- Single side PCB for low assembly cost

Applications:

- For medical dental, pumps, monitors, sleep apnea device, and many other uses.
- For ITE audio equipment, telecommunication, network, IPC, instrument equipment, and other uses.

Short circuit protection	auto recovery
Over voltage protection	latch off
Operating temperature 0°C to 70°	°C convection
derating: 2.5	$\% / ^{\circ}C > 50^{\circ}C$
Cooling free a	air convection
Storage temperature4	10°C to +85°C
EMI	FCC "B"
EN55022"B",	,EN55011"B"
EMS EN61000-4-2,-3,	-4,-5,-6,-8,-11
SafetyUL 60950-1	I, UL 60601-1
CSA C22.2 No. 6	0950-1,601.1
EN 60950-1	.EN 60601-1

Mechanical Specifications:



Notes:

- Size: 2.5" x 4.5" x 1.18"
- Mounting Hole: 53.5 x 104.3 (mm)
- Connectors TB1-AC input :

JST B3P-VH withdraw one pin or equivalent JST B4P-VH or equivalent for single output JST B6P-VH or equivalent for multiple outputs TB2-DC output:

Output Pin assignment

PIN NO.	1	2	3	4	5	6
SNP-Y061	+5V	+5V	GND	GND	+12V	-12V
SNP-Y066	+5V	+5V	+5V	GND	GND	GND
SNP-Y067	+12V	+12V	GND	GND	+5V	NC
SNP-Y067-1	+12V	+12V	GND	GND		
SNP-Y068	+15V	+15V	GND	GND	+5V	NC
SNP-Y068-1	+15V	+15V	GND	GND		
SNP-Y069	+24V	+24V	GND	GND	+5V	NC
SNP-Y06T	+48V	+48V	GND	GND		
SNP-Y06F	+5V	+5V	GND	GND	+24V	+12V

Net weight: 155 g approx./unit Gross weight: 15 kg approx./carton, 80units/carton Carton size (mm): 442 (L) x 370 (W) x 301 (H)

10 years Warranty (contact Skynet's Distributors for details)



General Purpose

Rated 60W Peak 90W SNP-Y06 Series

Output Specifications:

MODEL	OUTPUT	LOAD				VOLTAGE	RIPPLE	LINE	LOAD	EFFICIENCY
NO.	RAIL	MIN.	RATED	MAX.	PEAK	ACCURACY	NOISE	REG.	REG.	TYPICAL
SNP-Y061	+5V +12V -12V	0A 0A 0A	3A 3A 0.3A	5A 4A	7A 6A	+4.95V~+5.05V +11.4V~+12.6V -11.4V~-12.6V	1% 1% 1%	±1% ±1% ±1%	±3% ±3% ±5%	82%
SNP-Y066	+5V	0A	10A		15A	+4.95V~+5.05V	1%	±1%	±1%	80%
SNP-Y067	+12V +5V	0A 0A	4.8A 0.5A		7.5A 1A	+11.88V~+12.12V +4.75V~+5.25V	1% 1%	±1% ±1%	±1% ±1%	83%
SNP-Y067-1	+12V	0A	5A		7.5A	+11.88V~+12.12V	1%	±1%	±1%	84%
SNP-Y068	+15V +5V	0A 0A	3.8A 0.5A		6A 1A	+14.85V~+15.15V +4.75V~+5.25V	1% 1%	±1% ±1%	±1% ±1%	83%
SNP-Y068-1	+15V	0.1A	4A		6A	+14.85V~+15.15V	1%	±1%	±1%	84%
SNP-Y069	+24V +5V	0.1A 0A	2.4A 0.5A		3.8A 1A	+23.75V~+24.24V +4.75V~+5.25V	1% 1%	±1% ±1%	±1% ±1%	86%
SNP-Y06T	+48V	0A	1.25A		1.9A	+47.6V~+48.4V	1%	±1%	±1%	88%
SNP-Y06D	+3.3V +5V +12V	0A 0A 0A	5A 4A 1A		7A 5.5A	+3.26V~+3.33V +4.75V~+5.25V +11.4V~+12.6V	1% 1% 1%	±1% ±1% ±1%	±3% ±3% ±5%	78%
SNP-Y06F	+5V +24V +12V	0A 0A 0A	3A 1.5A 0.3A	5A 2A	7A 3A	+4.9V~+5.1V +22.8V~+25.2V +11.4V~+12.6V	1% 1% 1%	±1% ±1% ±1%	±3% ±3% ±3%	83%

Note:

- 1. At peak load, the output can last for 8 seconds without shut down.
- 2. The maximum combinational load of SNP-Y06D for +3.3V & +5V is 38W.
- 3. At factory, all outputs in 60% rated load condition, each output is checked to be within the accuracy range while the main output is setting to within the specified accuracy range at rated load.
- 4. Line regulation is defined by changing $\pm 10\%$ of input voltage from nominal line at rated load.
- 5. Load regulation is defined by changing ±40% of measured output load from 60% rated load at another output set to 60% rated load.
- 6. Ripple & noise is measured by using 15MHz bandwidth limited oscilloscope and terminated each output with a 0.47uF capacitor at rated load and nominal line.
- Hold up time is measured from the end of the last charging pulse to the time which the main output drop down to regulation limit at rated load and nominal line.
- 8. The efficiency is measured at nominal line and rated load.
- 9. Model Selection:
 - SNP-Y06x is for both of ITE application and for medical application.

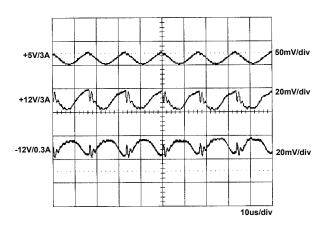
-Clark-



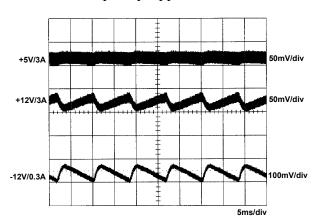
Rated 60W Peak 90W SNP-Y06 Series

Performance for SNP-Y061:

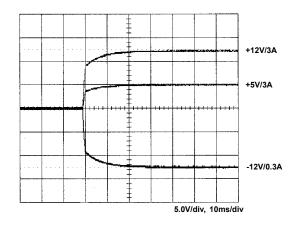
1. Switching frequency ripple



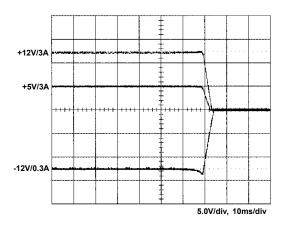
2. Line frequency ripple



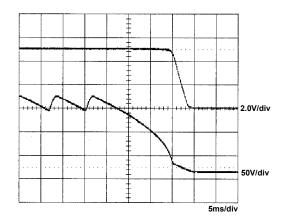
3. Output turn on wave form



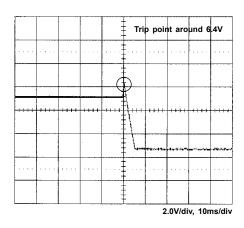
4. Output turn off wave form



5. Hold-up time



6. Over voltage protection

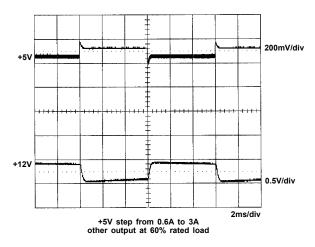


-Clark-

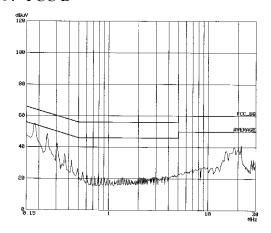


Rated 60W Peak 90W SNP-Y06 Series

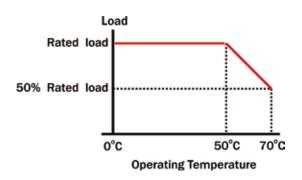
7. +5V step response



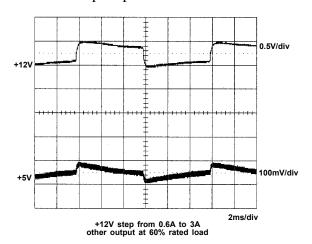
9. FCC B



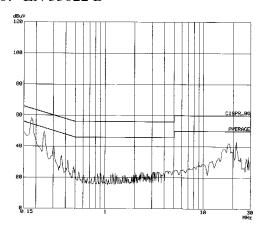
11. Power derating curve



8. +12V step response



10. EN 55022 B



-Clark-